

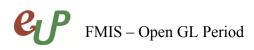
University of the Philippines Financial Management Information System

User Guide

Description:				
Script ID				
Script Name	Open Receivables Period			
Information System	Financial Management Information System			
Functional Domain	Financial Management Module			
Purpose	To open/close a GL period			
Data Requirement	Ledger			
	Status			
	Period			
Dependencies	Ledger			
	Status			
	Period			
Scenario	A Receivable period needs to be open/close in the system.			
Author				

Revision History:

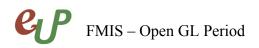
Version Number	Date	Author	Description of Change



No.

Review and Acknowledgement:

Date	Name	Position	Comments



No.

STEP 1 From the *Receivables Manager* responsibility and select *Control*.



STEP 2 Select Accounting.



STEP 3 Select *Open/Close*



FMIS – Open GL Period

STEP 4

Ľ

Latest (Ledger Open Period	UPD DEC-14			Open Next Period	
ccounting Period	ls					
Status	Number	Fiscal Year	Name	Start Date	End Date	[]
Not Opened	12	2015	DEC-15	01-DEC-2015	31-DEC-2015	
Not Opened	11	2015	NOV-15	01-NOV-2015	30-NOV-2015	
Not Opened	10	2015	OCT-15	01-OCT-2015	31-OCT-2015	
Not Opened	9	2015	SEP-15	01-SEP-2015	30-SEP-2015	
Not Opened	8	2015	AUG-15	01-AUG-2015	31-AUG-2015	
Not Opened	7	2015	JUL-15	01-JUL-2015	31-JUL-2015	
Not Opened	6	2015	JUN-15	01-JUN-2015	30-JUN-2015	

The Open/Close Accounting Period window will open.

Ledger	UPD	
Latest Open Period		 Open Next Period

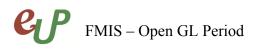
FMIS – Open GL Period

No.

Result Information:

Expected Results

- The Receivables Period selected is opened.
- A confirmation of the save process at the lower left of the application



No.

DISCLAIMER: The screenshots in this document are for illustration purposes only and may not be the same as the final user interface.